

The fiduciary standard is our guiding principle and driving force. That means we put the interest of our members first in all that we do. It is the highest standard of care and accountability.

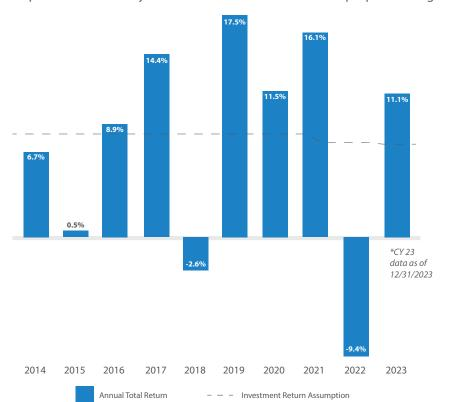
What Governs Investments?

Kansas Statute & KPERS Policy



Annual Returns Over Time

KPERS' CY 2023 investment return is 11.1%, and our 25-year investment return is 6.9%*, just under our 7% target. Investment returns each year are important. But healthy returns over time are essential for proper funding.



Growing Assets



Well Diversified for the Long-Term

100% of KPERS' U.S. equity is in "passive" investments. Passive investing is a low-cost way to gain market exposure.






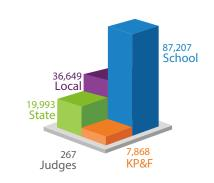
01/2024



The Kansas Public Employees Retirement System serves members at state, school and local employers, providing retirement, disability and survivor benefits to members and their beneficiaries.



Active Members **151,984** Active Members



CY23 Total Retirees by County

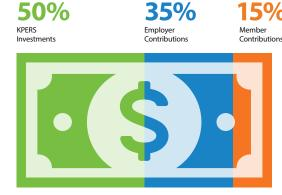
Does not include beneficiaries and joint annuitants.

CHEYENNE 123		WLINS 139	DECATUR 151	NORTON 363	PHILLIPS 274	SMITH 172	JEWELL 180	REPUBLIC 292	WASHINGT 276	ON MARS		MAHA BRC			
SHERMAN 234		IOMAS 311	SHERIDAN 114	GRAHAM 181	ROOKS OSBORNE 257 179		MITCHELL 354	CLOUD 434	CLAY 386	RILEY POT	TTAWATOMIE 914	JACKSON 612	JEFFERSON	LEAVENWORTH	
WALLACE 82	LOG 18		GOVE 183	TREGO 148	ELLIS 1,278	RUSSELL 362	LINCOLN 155	OTTAWA 273	DICKINSON	GEARY 790	WABAUNSE 412	SHAWNEE 9,563	1,045	WYANDOTTE 3,581 JOHNSON	
GREELEY	WICHITA	SCOTT		NESS	RUSH 178 PAWNEE 558	STAFFORD 232	ELLSWORTH 321	SALINE 1,931	874	MORRIS 290		OSAGE 911	FRANKLIN 1.043	12,525 MIAMI 1,137	
48	68 68	145	LANE 84	NESS 151			RICE 493	MCPHERSON 1,157	MARION 536	CHASI 142		COFFEY	ANDERSON		
HAMILTON 89	KEARNY 157	FINNEY 840		HODGEMAN 82			RENO 2,697		HARVEY 1,344		GREENWOOI	459 WOODSON	385 ALLEN 610	BOURBON 594	
			GRAY 194	FORD 868	173		2,097	SEDGWICK		BUTLER 2,082	332	163			
STANTON 93	GRANT 218	HASKELL 113			KIOWA 116		KINGMAN 302	10,290			ELK	WILSON 383	NEOSHO 786	CRAWFORD 1,497	
MORTON 99	STEVENS 161	SEWARD 410	MEADE 175	CLARK 111	COMANCHE 126	BARBER 221	HARPER 351	SUMNE 1,139		COWLEY 1,580	163 CHAUTAUQU 133	MONTGOME 1,232	RY LABETTE 962	CHEROKEE 623	

FY23 by the Numbers



Revenues by Source



Percent of total revenue over 20 years, as of 6/30/2023